

Password Skills Plus Test Rules



IMPORTANT

You must complete the test yourself with your own original work.

You must **not** use help in any form and must be alone in the room.

If you fail to follow test regulations, your test session may be terminated and/or you may be disqualified.




On the day of your test



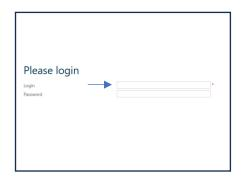
Download the Guardian browser if you have not already done this.




Be prepared to show your room.



Have your valid passport with you.



Have your test login with you (it starts with EXS or your institution's three letter code).






covered.

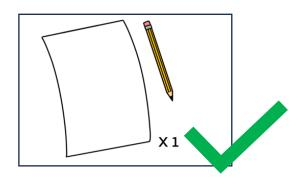


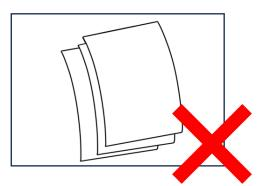
Do not use assistive software, including Grammarly and predictive text.



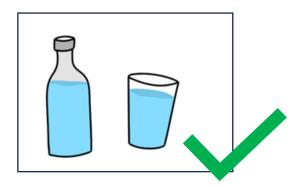
You must have only one door behind you.


password





Only 1 blank sheet of paper and pen/pencil is allowed.





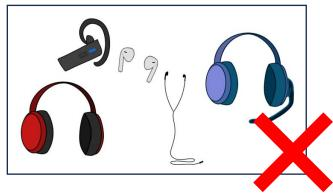
Only water in a clear glass or bottle is allowed.

password

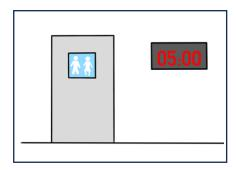




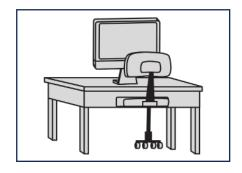




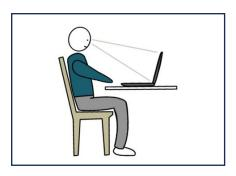
No headphones, headsets or ear buds allowed.




Only one 5 minute toilet break, taken between test modules. Ask your proctor before standing up.



Use a suitable desk and chair. Keep the desk clear.



You must sit and focus on the test screen.



Speak only during speaking test or to speak to proctor.

Technical tips:



- For any technical issues, contact the Password Support team at support@englishlanguagetesting.co.uk.
- If you disconnect from the proctor, do NOT continue your test and contact the Password Support team.